
The Tile Collection C.P. HART



We aim to provide the finest bathroom products from leading designers and manufacturers around the world. Tiles can vary widely in quality and finish, and the choice can be bewildering. This selection is intended as an 'essentials' range, sourced and recommended by C.P. Hart, and suitable for a wide range of bathrooms.

Our tiles are fully vitrified to create a very hard, stain resistant surface. Most are colour-bodied, so the colour runs right through the body of the tile. The collection features large format tiles that Many C.P. Hart clients now choose a add a feeling of space and luxury to a bathroom, C.P. Hart imports all its tiles from a small number of hand-picked factories in Spain and Italy that meet our quality standards.

The features of each range are indicated using the following symbols:







Suitable for use on walls



Frost proof

# The Tile Collection **C.P. HART**

The real qualities of a tile are hard to show in a brochure, or on a website. The colour, texture, feel and reflective qualities can only be judged by seeing and touching the tile. Each C.P. Hart showroom has a complete set of tiles to view, and stock samples that can be taken away and matched to furniture or room colour. There are always some variations from batch to batch and although every effort is made to represent the tiles accurately in this brochure, it is advised that customers request samples.

wetroom. A fully watertight wetroom removes the need for a separate shower enclosure, and can open up a small space. The process is straightforward and results in a secure seal. Ask our sales consultants for further details.



#### **R** RATING

Anti-slip rating. All C.P. Hart tiles are tested for slip resistance. The higher the R value, the greater the slip resistant qualities of the tiles.



#### V RATING

Colour and shade variation. All hand-made tiles exhibit natural variations from tile to tile. Some show greater differences in colour and shade than others, and this is indicated by a higher V value.



### SAVIOLI

Savioli is a through-bodied porcelain tile, which is very versatile and timeless in style. The range comes in a choice of four matte colours drawn from the natural world. It also comes in two textures of finish, smooth and bush hammered. The latter is perfect for wet areas where additional grip is required.



Bush Hammered

MOON 595 × 595 - CPHTILSAV001 Tile Thickness: 9.7mm



TAUPE 595 × 595 - CPHTILSAV002 Tile Thickness: 9.7mm



Image shows Floor: Savioli 595x595 Taupe Vall: Savioli 595x595 Moon

STEEL 595 × 595 - CPHTILSAV003 Tile Thickness: 9.7mm MOON 295 × 595 - CPHTILSAV005 Tile Thickness: 9,7mm





TAUPE 295 × 595 - CPHTILSAV006 Tile Thickness: 9,7mm





STEEL 295 × 595 - CPHTILSAV007 Tile Thickness: 9.7mm



### SAVIOLI

DUSK 595 x 595 - CPHTILSAV004 Tile Thickness: 9.7mm



MOON BUSH HAMMERED 595 x 595 - CPHTILSAV009 Tile Thickness: 9.7mm




Image shows Savioli 595x595 Steel STEEL BUSH HAMMERED 595 × 595 - CPHTILSAV011 Tile Thickness: 9.7mm










TAUPE BUSH HAMMERED 595 x 595 - CPHTILSAV010 Tile Thickness: 9.7mm



DUSK BUSH HAMMERED 595 x 595 - CPHTILSAV012 Tile Thickness: 9.7mm





### AALTO

Aalto is a colour-bodied porcelain tile inspired by the hills of central Italy. The warm, organic colours vary markedly within each tile, reflecting a natural landscape. Aalto can be used for walls or floors, and works especially well when used on both. The five colourways can complement a classic or contemporary bathroom.





COLLAGNA 592 × 592 - CPHTILAAL006 Tile Thickness: 10.5mm



CERRETO 592 × 592 - CPHTILAAL007 Tile Thickness: 10.5mm

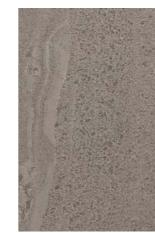


Image shows Aalto 592 x 592 Cerreto

#### TOANA 592 x 592 - CPHTILAAL008 Tile Thickness: 10.5mm



COLLAGNA 295 x 592 - CPHTILAAL001 Tile Thickness: 9mm




CERRETO 295 × 592 - CPHTILAAL002 Tile Thickness: 9mm





TOANA 295 x 592 - CPHTILAAL003 Tile Thickness: 9mm



## AALTO



VILLA 592 x 592 - CPHTILAAL010 Tile Thickness: 10.5mm



BUSANA 592 x 592 - CPHTILAAL009 Tile Thickness: 10.5mm

Image shows Aalto 592 × 592 Villa






VILLA 295 x 592 - CPHTILAAL005 Tile Thickness: 9mm





BUSANA 295 x 592 - CPHTILAAL004 Tile Thickness: 9mm



### MOLLINO

Mollino's unique colouring and texture is drawn from the wood found in Italian petrified forests, turned to stone by the passing of millennia. The beautiful natural pattern varies dramatically from tile to tile. The richness of the colour palette makes it easy to match against a wide range of furniture and wall finishes. Available in two sizes that can be used separately or combined to create a distinctive and 'on trend' look.





WHITE 160 × 995 - CPHTILMOL001 Tile Thickness: 10.5mm



WHITE 243 x 995 - CPHTILMOL004 Tile Thickness: 10.5mm



GREY 160 x 995 - CPHTILMOL002 Tile Thickness: 10,5mm



GREY 243 x 995 - CPHTILMOL005 Tile Thickness: 10.5mm



BROWN 160 x 995 - CPHTILMOL003 Tile Thickness: 10.5mm



BROWN 243 x 995 - CPHTILMOL006 Tile Thickness: 10,5mm


Image shows Mollino 243 × 995 Grey











### ALBINI

Albini is a porcelain full-bodied tile which adopts the warm, rustic texture of worn timber. The tiles come in a variety of tones and surface decoration giving the bathroom a natural feel. This range has the look of wooden boards but has the advantage of lower maintenance and greater durability. Albini is easy to clean and stain resistant. Although it has a vintage feel, Albini would complement a contemporary or classic bathroom, in an urban or country setting.





WILD GREY 150 x 900 - CPHTILALB001 Tile Thickness: 9,7mm

Image shows Albini 150 × 900 Wild Brown





WILD SAND 150 x 900 - CPHTILALB002 Tile Thickness: 9,7mm



WILD BROWN 150 x 900 - CPHTILALB003 Tile Thickness: 9,7mm



### BASTILLE

Bastille is a beautiful colour-bodied porcelain tile showing subtle variations in colour and texture. Perfect for a contemporary bathroom, it comes in a choice of four colours from warm tones to darker hues, especially suited to the current trend for industrial chic.





INDUSTRIAL 595 × 595 - CPHTILBAS007 Tile Thickness: 10,5mm




COLONIAL 595 × 595 - CPHTILBAS002 Tile Thickness: 10.5mm



Image shows Floor: Bastille 592 × 592 Shabby ◀ Wall: Bastille 296.5 × 595 Colonial

SHABBY 595 × 595 - CPHTILBAS003 Tile Thickness: 10,5mm





INDUSTRIAL 296.5 × 595 - CPHTILBAS008 Tile Thickness: 10.5mm





COLONIAL 296.5 × 595 - CPHTILBAS005 Tile Thickness: 10.5mm





SHABBY 296.5 x 595 - CPHTILBAS006 Tile Thickness: 10.5mm



### BASTILLE



MINIMAL 595 x 595 - CPHTILBAS001 Tile Thickness: 10.5mm

Image shows Floor: Bastille 595 x 595 Minimal ◀ Wall: Bastille 595 x 595 Colonial






MINIMAL 296.5 × 595 - CPHTILBAS004 Tile Thickness: 10.5mm



### PALLADIO

Palladio porcelain tiles are available in natural and polished finishes, in a variety of size options. The delicate marble-effect detailing gives the bathroom a refined, luxurious feel, and is equally at home in a classic or traditional setting. Palladio can be used for floors or walls, and is shown off to its best effect when used on both.





NATURAL 600 × 600 - CPHTILPAL00 I POLISHED 600 × 600 - CPHTILPAL006 Tile Thickness: 9mm



NATURAL 300 × 300 - CPHTILPAL003 POLISHED 300 × 300 - CPHTILPAL008 Tile Thickness: 9mm



NATURAL 150 × 75 - CPHTILPAL005 POLISHED 150 × 75 - CPHTILPAL010 Tile Thickness: 9mm

Image shows Palladio Natural ◀ 600 × 600 & 600 × 300





NATURAL 600 × 300 - CPHTILPAL002 POLISHED 600 × 300 - CPHTILPAL007 Tile Thickness: 9mm



NATURAL 300 × 100 - CPHTILPAL004 POLISHED 300 × 100 - CPHTILPAL009 Tile Thickness: 9mm



### ELTHAM

Eltham exudes an Art Deco glamour harking back to a decade of decadence. Quintessentially English, this traditional tile range is named after Eltham Palace, a showpiece of 1930s interior style. The tiles feature bevelled edges which give them texture and depth, and can be paired with flat tiles and borders for a bold contrast. Available in four colourways, from light to dark tones.





CREAM HAZE - BEVELLED 150 × 150 - ZCPHTILELT002 Tile Thickness: 8mm



GREY ECRU - BEVELLED 150 × 150 - ZCPHTILELT003 Tile Thickness: 8mm



MIDNIGHT BLACK - BEVELLED 150 × 150 - ZCPHTILELT004 Tile Thickness: 8mm



WHITE - BEVELLED 150 x 150 - ZCPHTILELT001 Tile Thickness: 8mm

Image shows Midnight Black Bevelled ◀ 150 × 150 & 150 × 75









CREAM HAZE - BEVELLED 150 x 75 - ZCPHTILELT010 Tile Thickness: 8mm



GREY ECRU - BEVELLED 150 x 75 - ZCPHTILELTOI I Tile Thickness: 8mm



MIDNIGHT BLACK - BEVELLED 150 x 75 - ZCPHTILELT010 Tile Thickness: 8mm



WHITE - BEVELLED 150 x 75 - ZCPHTILELT009 Tile Thickness: 8mm

### ELTHAM



Tile Thickness: 8mm

GREY ECRU

150 × 150 - ZCPHTILELT007 Tile Thickness: 8mm






CREAM HAZE - DADO 150 x 50 - ZCPHTILELT018 Tile Thickness: 8mm



GREY ECRU - DADO 150 × 50 - ZCPHTILELT019 Tile Thickness: 8mm





MIDNIGHT BLACK 150 × 150 - ZCPHTILELT008 Tile Thickness: 8mm



WHITE 150 × 150 - ZCPHTILELT005 Tile Thickness: 8mm



GREY ECRU 150 × 75 - ZCPHTILELT015

Tile Thickness: 8mm

MIDNIGHT BLACK 150 × 75 - ZCPHTILELT012 Tile Thickness: 8mm



WHITE 150 x 75 - ZCPHTILELT013 Tile Thickness: 8mm



MIDNIGHT BLACK - DADO 150 × 50 - ZCPHTILELT020 Tile Thickness: 8mm



WHITE - DADO 150 × 50 - ZCPHTILT005 Tile Thickness: 8mm




CREAM HAZE - BORDER 150 × 20 - ZCPHTILELT022 Tile Thickness: 8mm

GREY ECRU - BORDER 150 × 20 - ZCPHTILELT023 Tile Thickness: 8mm



MIDNIGHT BLACK - BORDER 150 × 20 - ZCPHTILELT024 Tile Thickness: 8mm

WHITE - BORDER 150 x 20 - ZCPHTILTO21 Tile Thickness: 8mm



### YORK

York is a traditional tile of an exceptional quality that will provide lasting pleasure. The rich and deep glaze will not stain or discolour over time, while its irregular hand-made look is perfect for creating an authentic period feel. York is available in a variety of pastel hues to provide a warm backdrop for a classic bathroom.





CANVAS WHEAT - CRACKLED 130 x 65 - ZCPHTILYOR014 Tile Thickness: 8mm



CANVAS WHEAT - CRACKLED DADO 130 x 50 - ZCPHTILYOR003 Tile Thickness: 8mm

130 × 50 - ZCPHTILYOR017 Tile Thickness: 8mm

CANVAS WHEAT - CRACKLED BORDER



GREY ECRU - CRACKLED 130 x 65 - CPHTILYOR012 Tile Thickness: 8mm

130 x 25 - ZCPHTILYOR009

Tile Thickness: 8mm



GREY ECRU - CRACKLED DADO 130 x 50 - ZNCPHTILYOR018 Tile Thickness: 8mm



GREY ECRU - CRACKLED BORDER 130 x 25 - ZCPHTILYOR007

Image shows York Cream Haze 130 x 65, York Canvas Wheat 130 x 65, York Canvas Wheat Crackled Border 130 x 25

Tile Thickness: 8mm

CREAM HAZE - CRACKLED 130 x 65 - CPHTILYOR011



130 x 25 - ZCPHTILYOR006 Tile Thickness: 8mm

130 x 65 - CPHTILYOR015 Tile Thickness: 8mm



130 × 50 - ZCPHTILYOR004 Tile Thickness: 8mm

130 x 25 - ZCPHTILYOR010 Tile Thickness: 8mm





CREAM HAZE - CRACKLED DADO







SAGETHISTLE - CRACKLED BORDER



IVORY SHELL - CRACKLED 130 x 65 - ZCPHTILYOR013 Tile Thickness: 8mm



IVORY SHELL - CRACKLED DADO 130 × 50 - ZCPHTILYOR002 Tile Thickness: 8mm

IVORY SHELL - CRACKLED BORDER 130 x 25 - ZCPHTILYOR008 Tile Thickness: 8mm



WHITE LINEN - CRACKLED 130 x 65 - CPHTILYOR001A Tile Thickness: 8mm



WHITE LINEN - CRACKLED DADO 130 x 50 - ZCPHTILYOR016 Tile Thickness: 8mm

WHITE LINEN - CRACKLED BORDER 130 x 25 - ZCPHTILYOR005 Tile Thickness: 8mm



### FAIRMONT

Fairmont tiles are available in a square or octagonal format in a choice of subtle earthy shades. Combine them with the small mosaic feature tiles to achieve a highly distinctive floor covering with an array of design options. These traditional tiles are made in England and would complement a classic bathroom.





TAUPE - MOSAIC 35 x 35 - ZCPHTILFAI010 Tile Thickness: 8mm



CHARCOAL - MOSAIC 35 x 35 - ZCPHTILFAI011 Tile Thickness: 8mm



CHALK - MOSAIC 35 x 35 - ZCPHTILFAI012 Tile Thickness: 8mm

CHALK 300 × 300 - ZCPHTILFAI004 Tile Thickness: 8mm



WHITE - DADO 100 x 300 - ZCPHTILFAI003 Tile Thickness: 8mm



WHITE - SKIRTING 200 × 300 - ZCPHTILFAI002 Tile Thickness: 8mm

Image shows Chalk 300 × 300 and Charcoal Octagonal.



TAUPE 300 × 300 - ZCPHTILFAI006 Tile Thickness: 8mm



CHARCOAL 300 × 300 - ZCPHTILFAI005 Tile Thickness: 8mm





VERDE 300 × 300 - ZCPHTILFAI007 Tile Thickness: 8mm




CHARCOAL - OCTAGONAL 200 × 200 - ZCPHTILFA1009 Tile Thickness: 8mm



CHALK - OCTAGONAL 200 × 200 - ZCPHTILFA1008 Tile Thickness: 8mm



WHITE - PANEL 300 × 600 - ZCPHTILFAI00 I Tile Thickness: 8mm



### EDEN

The ambient, iridescent quality of Eden mosaic tiles will bring a luxurious depth to your wetroom or bathroom. Between 30% and 60% recycled glass is used per colour, ensuring that each mosaic piece is unique. The hand-finished nature of the tiles means that anything from swirls to ripples will appear on each sheet, enhancing the character of your walls. Eden tiles are available in square or brick format in a choice of jewel tones.



STORM - SQUARE 327 × 327 - ZSPATILE001 Tile Thickness: 8mm



HORN - SQUARE 327 × 327 - ZSPATILE004 Tile Thickness: 8mm



SPA - SQUARE 327 × 327 - ZSPATILE003 Tile Thickness: 8mm



GLACIER - SQUARE 327 × 327 - ZSPATILE002 Tile Thickness: 8mm











STORM - BRICK 327 x 311 - ZSPATILE005 Tile Thickness: 8mm



HORN - BRICK 327 x 311 - ZSPATILE008 Tile Thickness: 8mm



SPA - BRICK 327 × 311 - ZSPATILE007 Tile Thickness: 8mm



GLACIER - BRICK 327 x 311 - ZSPATILE006 Tile Thickness: 8mm

### MATERIALS LIBRARY

To see any of the tiles in this brochure, simply visit your nearest C.P. Hart showroom. Samples are available for each of the ranges featured. Visitors to our flaghsip showroom at Waterloo in London can browse our Materials Library, which brings together tiles, furniture samples and brassware finishes for comparison and matching. Our expert design consultants can help you select the perfect combination of colour, texture and finish.



### **SHOWROOMS**

### For professional advice visit any one of our showrooms or call our sales consultants on 0845 600 1950.

#### LONDON SHOWROOMS

Waterloo – Flagship Showroom Newnham Terrace Hercules Road London SEI 7DR Tel: 020 7902 5250

243-245 Fulham Road

Tel: 020 3617 0820

I-3 Chiswick Terrace

Tel: 020 3617 0780

Chelsea

London

SW3 6HY

Chiswick

Acton Lane

London

W4 5LY

#### Fulham

63-65 Fulham High Street Fulham London SW6 3|| Tel: 020 3617 0770

#### Muswell Hill

150-152 Fortis Green Road Muswell Hill London NI0 3DU Tel: 020 3617 0790

#### Notting Hill

223-225 Westbourne Park Road Notting Hill London WII IEB Tel: 020 3617 0760

C.P. HART CONTRACTS: Residential, hotel and commercial projects. For commercial project expertise, visit www.cphart.co.uk/pro or contact C.P. Hart Contracts 0845 600 1980.

#### Primrose Hill -**Regents Park Road** 103-105 Regents Park Road Primrose Hill London NWI 8UR Tel: 020 7586 9856

#### Primose Hill -

Gloucester Avenue 71-73 Gloucester Avenue London NWI 8LD Tel: 020 3617 0800

#### Wimbledon

18 Weir Road Wimbledon London SW19 8UG Tel: 020 3617 0810

#### NATIONAL SHOWROOMS

#### Guildford

Willway House Woodbridge Road Guildford Surrey GUI IDX Tel: 01483 469430

#### Dartford Bridge

24 Quadrant Court Greenhithe Kent DA9 9AY Tel: 01322 422100

#### Manchester

261-267 Deansgate Manchester M3 4EW Tel: 0161 2147200

#### St Albans

Clockhouse Court 5-7 London Road St Albans Herts ALI ILA Tel: 01727 229990

#### **Tunbridge Wells**

60-62 High Street Tunbridge Wells Kent tni ixf Tel: 01892 570705


### GROUT

Beyond its practical function of sealing the tiles and protecting the tile edges, the choice of grout greatly influences the overall aesthetic effect. Matching the grout to the tile colour can provide a neutral base for the beauty of the tile. Choosing a contrasting colour can emphasise the pattern of the tiles across the surface.

C.P. Hart recommend and supply a high quality grout from Mapei. It is available in more than 40 colours. In the table below we suggest a suitable matching colour for each of our tiles.

For York, Fairmont, Eltham and Eden ranges, our grout colour suggestion will depend on the styling of the bathroom. Please ask a sales consultant for further advice.

RANGE	TILE COLOUR	SUGGESTED GROUT COLOUR	COLOUR REFERENCE
ALBINI	WILD GREY	4	
ALBINI	WILD SAND	113	
ALBINI	WILD BROWN	4	
MOLLINO	WHITE		
MOLLINO	GREY	113	
MOLLINO	BROWN	114	
AALTO	COLLAGNA	130	
AALTO	CERRETO	111	
AALTO	TOANA	113	
AALTO	BUSANA	113	
AALTO	VILLA	114	
BASTILLE	MINIMAL	113	
BASTILLE	COLONIAL	113	
BASTILLE	SHABBY	114	
BASTILLE	INDUSTRIAL	120	
SAVIOLI	MOON	130	
SAVIOLI	TAUPE	113	
SAVIOLI	STEEL	113	
SAVIOLI	DUSK	114	
PALLADIO	WHITE		



Uniclas L721			EPIC H1
CI/SfB			
	(74)	Х	